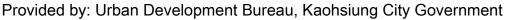
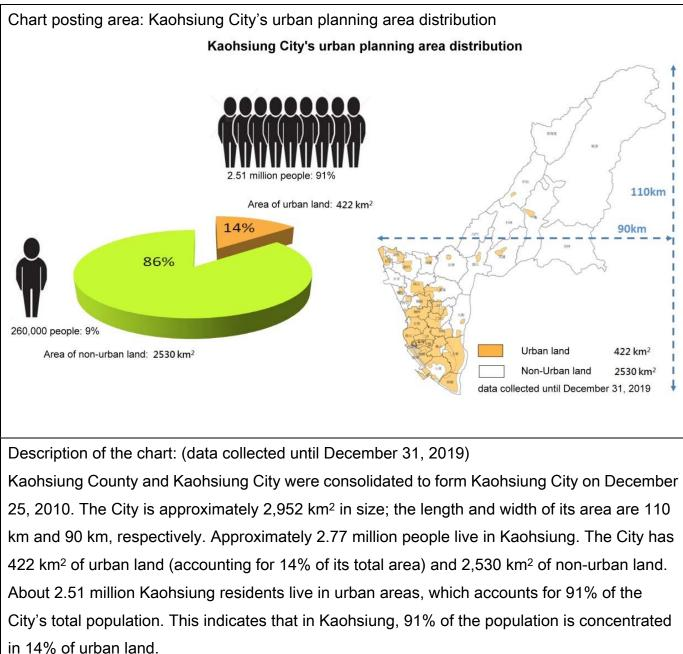
## **Statistical Figures**





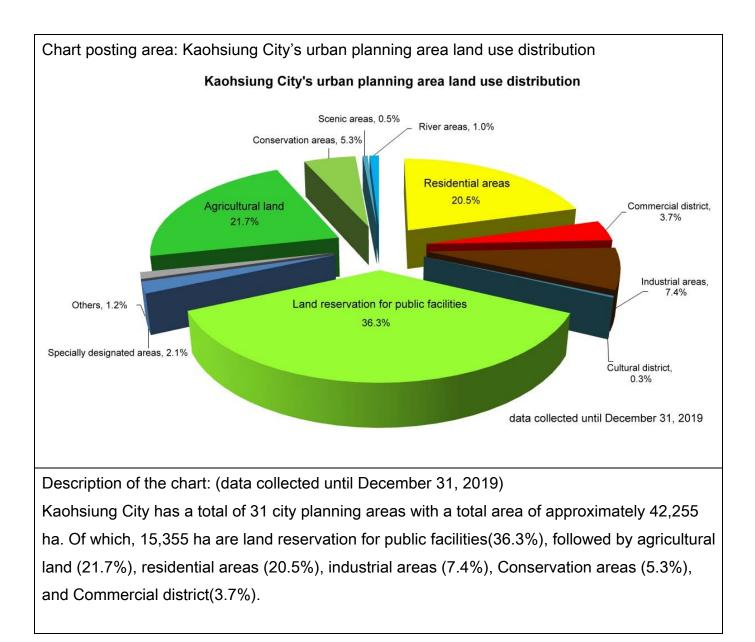
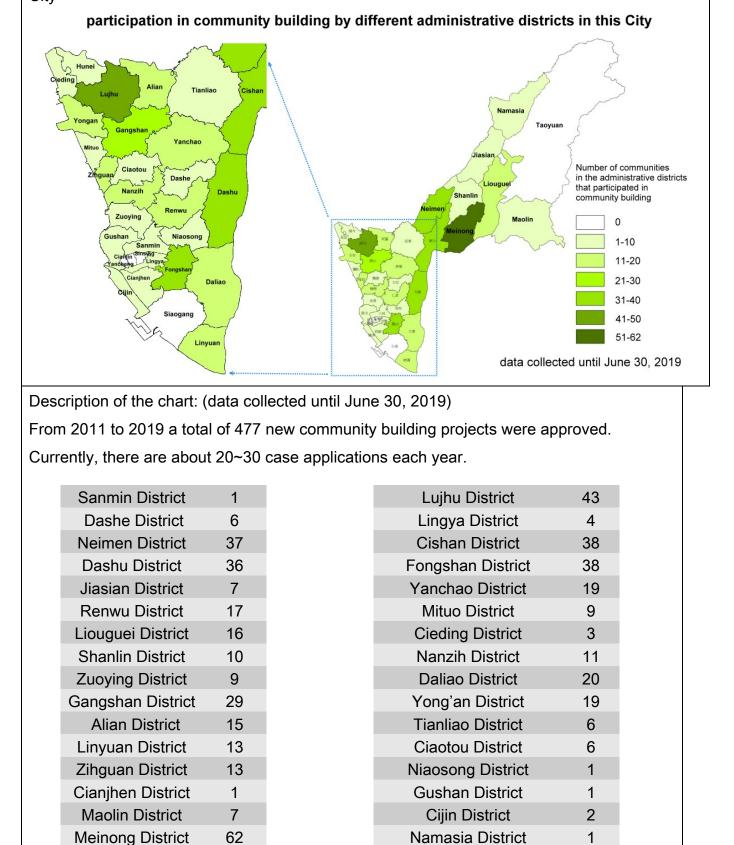


Chart posting area: participation in community building by different administrative districts in this City

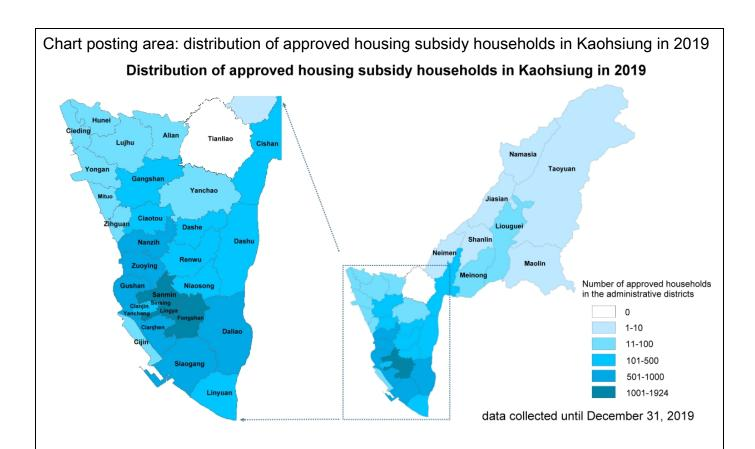


Total

477

Hunei District

7



Description of the chart: (data collected until December 31, 2019)

Statistical unit: number of rent subsidy, home purchase mortgage interest subsidy, and

renovation house loan interest subsidy households.

Administrative district	households	Administrative district	Number of approved housing subsidy households
Cijin District	23	Hunei District	78
Siaogang District	631	Cishan District	118
Yancheng District	251	Meinong District	69
Sinsing District	390	Liouguei District	15
Cianjin District	208	Jiasian District	5
Cianjhen District	760	Shanlin District	4
Nanzih District	894	Neimen District	8
Fongshan District	1617	Maolin District	2
Daliao District	501	Taoyuan District	2
Dashu District	102	Namasia District	1
Dashe District	102	Linyuan District	177
Renwu District	264	Cieding District	41
Niaosong District	154	Yong'an District	12
Gangshan District	305	Mituo District	20
Ciaotou District	102	Zihguan District	71
Yanchao District	41	Lingya District	1069
Tianliao District		Sanmin District	1924
Alian District	29	Gushan District	505
Lujhu District	72	Zuoying District	726

